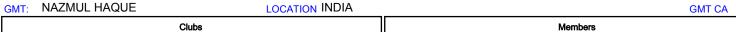
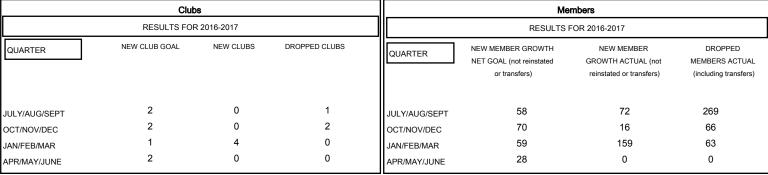


MONTHLY MEMBERSHIP PROGRESS REPORT

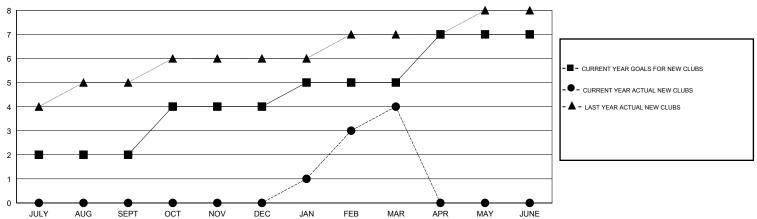
District 322C1

Results as of: 3/31/2017

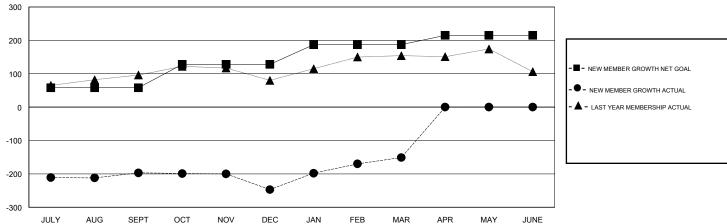




GOALS AND ACTUAL NEW CLUBS CUMULATIVE



GOALS AND ACTUAL MEMBERS CUMULATIVE



Y JUNE		
GENDER DISTR	<u>IBUTION</u>	
MALE	2,280 (76.10%)	
FEMALE	716 (23.90%)	
OTAL FAMILY UNIT MEMBERS		1,416
AMILY MEMBERS PA	YING HALF	822

DROPPED CLUBS: 3	
DROPPED MEMBERS	
DECEASED	8
CLUB CANCELLED	23
OTHER	367
TOTAL	398

	MALE FEMALE	2,280 (76.10%) 716 (23.90%)
CLICK HERE FOR CUMULATIVE MEMBERSHIP DATA	TOTAL FAMILY UNIT MEMBERS FAMILY MEMBERS PAYING HALF DUES	

57 CLUBS OF 102 ADDED 1 OR MORE

NEW MEMBERS